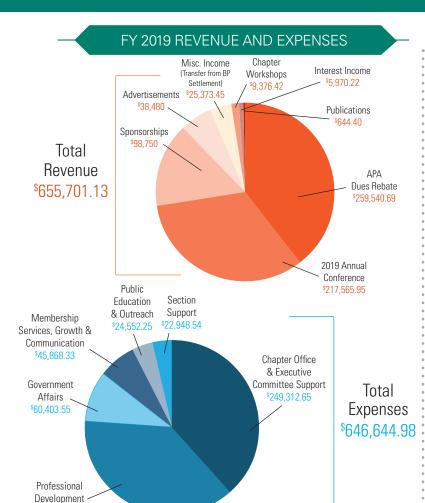


APA Florida by the Numbers Annual Report 2019-2020

Reporting Year: July 1, 2019 - June 30, 2020






LEGISLATIVE COORDINATION



241
Number of Bills

That We Tracked*
*Submitted SB 410 veto request letter to Governor

ANNUAL CONFERENCES



2021 Conference Location: Miami



\$243,559.66

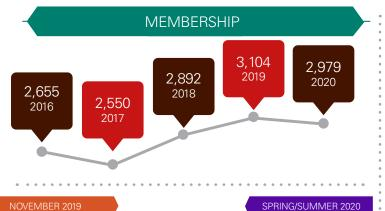
ANNUAL SPONSORS











40
Traditional 10

AICP Candidate

OF NEW AICP MEMBERS **20**Traditional 6
AICP Candidate

MEMBERSHIPTYPE



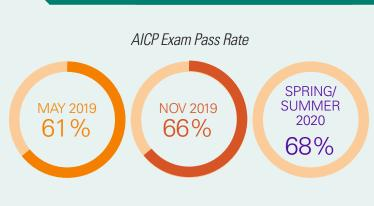
TOTAL MEMBERS 2,979

*All data as of June 8, 2020

NEW THIS YEAR

- Decision made to host first Virtual State Conference while Section and Chapter events shifted to virtual formts to provide continued service and benefits to members.
- Conducted first Equity, Diversity & Inclusion (EDI) survey.
- Received Chapter President's Council Leadership Award for Chapter Volunteer Service.
- Financial Task Force appointed to review budgeting, investment, insurance, and reserve policies.
- Significant coordination and information sharing with other large APA Chapters in response to COVID-19 impacts.

PROFESSIONAL DEVELOPMENT



Number of CM Credit Events

CHAPTER SPONSORED NON-APA FLORIDA EVENTS

4 / 36.75

EVENTS CM CREDITS

CHAPTER SPONSORED APA FLORIDA EVENTS

CM CREDITS EACH

SECTIONS

33 / 180.25

EVENTS CM CREDITS

2019 ANNUAL CONFERENCE

120.25

CM CREDITS

2020 PUBLIC POLICY
WORKSHOP/MOBILE TOUR

6.25

CM CREDITS

SECTION BREAKDOWN Number of Members Emerald Coast San Felasco 165 First Coast 80 Atlantic Coast 224 Capital Area 466 Out-of-Florida Members Orlando Metro 610 Sun Coast 355 // Treasure Coast Heart of Florida 165 266 Promised Lands Broward 205 Gold Coast

CERTIFICATIONS







